Exotic fluids and crystals of soft polymeric colloids

Christos N Likos[†], Norman Hoffmann[†], Hartmut Löwen[†] and Ard A Louis[‡]

†Institut für Theoretische Physik II, Heinrich-Heine-Universität Düsseldorf, Universitätsstraße 1, D-40225 Düsseldorf, Germany †Department of Chemistry, University of Cambridge, Lensfield Road, Cambridge CB2 1EW, United Kingdom

Abstract. We discuss recent developments and present new findings in the colloidal description of soft polymeric macromolecular aggregates. For various macromolecular architectures, such as linear chains, star polymers, dendrimers and polyelectrolyte stars, the effective interactions between suitably chosen coordinates are shown to be ultrasoft, i.e., they either remain finite or diverge very slowly at zero separation. As a consequence, the fluid phases have unusual characteristics, including anomalous pair correlations and mean-field like thermodynamic behaviour. The solid phases can exhibit exotic, strongly anisotropic as well as open crystal structures. For example, the diamond and the A15-phase are shown to be stable at sufficiently high concentrations. Reentrant melting and clustering transitions are additional features displayed by such systems, resulting in phase diagrams with a very rich topology. We emphasise that many of these effects are fundamentally different from the usual archetypal hard sphere paradigm. Instead, we propose that these fluids fall into the class of mean-field fluids.

PACS numbers: 82.70.Dd, 82.70.-y, 61.25.Hq, 61.20.Gy

1. Introduction

One major advantage of soft matter systems in comparison to their atomic counterparts is the ability one has to engineer the constituent particles at the molecular level. In this way, an enormous variety in architectures can be achieved, leading to a corresponding richness in the structural and phase behaviour of such systems. Polymers play a prominent example within this class of materials. They come in a variety of forms, such as, e.g., as linear chains, branched, star-shaped, dendritic, copolymer, as well as functions, e.g., steric stabilisers, additives, depletants etc. Additional flexibility arises from the possibility of influencing the structural and phase behaviour of polymer solutions by changing the solvent quality.

From the theoretical point of view, the task of bridging the gap between the microscopic and macroscopic length scales of polymeric systems is a formidable one. Indeed, the constituent macromolecules may contain thousands or even millions of atoms, interconnected to one another in complicated ways. The program of starting with the individual interactions between monomers and proceeding to the calculation of the

free energy of the system rapidly becomes intractable. However, considerable progress can be made if one invokes a "coarse-graining" procedure, a point of view that has been proved very fruitful in many areas of research in condensed matter physics. Here we follow a two-step procedure. First, instead of attempting to carry out the statistical trace over all the individual monomers in one step, a certain generalised coordinate of the macromolecule as an effective point particle is invoked. Examples include the centre of mass of the polymer or some suitably selected monomer, as we explain below. All monomers belonging to the macromolecules are then traced out for a given, fixed configuration of the effective coordinates, which defines an effective interaction between these coordinates [1, 2]. Once this is achieved, the second step consists of viewing the the macroscopic system as collection of point particles interacting by means of the effective interaction. Now all known tools from the theory of atomic and molecular fluids can be employed to derive structural and thermodynamic quantities for the system under consideration.

In the recent years, the program sketched above has been carried out with success for various polymeric systems. It has been found that the effective interactions obtained belong to a new class of ultrasoft potentials which have very unusual properties when compared with the hard-sphere (HS) system, the prototype of atomic liquids. In this work, we first present a concise review of these novel properties for the fluid phases and then some new results regarding the rich variety of crystal structures that can be stabilised by ultrasoft potentials. The rest of the paper is organised as follows. In section 2 we give the general definition of the effective interaction and present specific examples for a number of systems that have been worked out recently. In section 3 we show that the systems described by ultrasoft interactions are well described by a simple mean-field picture in the fluid phase for a wide range of thermodynamic conditions. To further delineate these systems we define two categories of mean-field fluids, the strong and the weak ones. The former are characterised by a direct correlation function c(r)that satisfies to excellent accuracy the condition $c(r) = -\beta v(r)$ in broad regions of the thermodynamics space, where v(r) is the interparticle pair potential. The latter only satisfy an approximate mean-field picture for their thermodynamic properties, and not for their structure. In section 4 we demonstrate that strong mean-field fluids can be further divided into two categories: those displaying reentrant melting and those displaying a cascade of clustering transitions, the criterion being set by the positivity of the Fourier transform of the effective interaction. In section 5 we discuss the richness of the phase diagrams of weak mean-field fluids, taking the case of star polymers as a concrete example. Reentrant melting as well as a wealth of structural phase transitions and exotic crystal phases are all shown to be stemming from the ultrasoftness of the effective interactions. Finally, in section 6 we summarise and conclude.

2. Effective interactions between polymeric macromolecules

The effective interaction between flexible, fluctuating aggregates can be given a precise statistical-mechanical definition. Let us consider a solution containing M polymeric macromolecules, each one of them composed of N monomers. The total number of particles in the system is $\mathcal{M} = M \times N$. One starts from the full Hamiltonian \mathcal{H} of the problem, assumed to be known. Then, out of the \mathcal{M} particles in the problem (in our case all monomers), one selects the M ones that are to be considered as "effective particles" and holds them fixed in some prescribed configuration $\{\mathbf{R}_1, \mathbf{R}_2, \dots, \mathbf{R}_M\}$, where \mathbf{R}_i is the position of the i-th effective particle. Afterwards, the $\mathcal{M} - M$ remaining particles are canonically traced out and the result of this integration is a constrained partition function $Q(\mathbf{R}_1, \mathbf{R}_2, \dots, \mathbf{R}_M)$. The effective Hamiltonian \mathcal{H}_{eff} is defined as:

$$\exp\left(-\beta \mathcal{H}_{\text{eff}}\right) = Q(\mathbf{R}_1, \mathbf{R}_2, \dots, \mathbf{R}_M),\tag{1}$$

where $\beta = (k_B T)^{-1}$, with the absolute temperature T and Boltzmann's constant k_B . It can be shown [2] that such an effective Hamiltonian has two useful properties: it preserves the overall thermodynamics of the system and it guarantees that the correlation functions of any order between any of the M remaining particles remain invariant, regardless of whether the expectation values are calculated with the original Hamiltonian \mathcal{H} or with the effective one \mathcal{H}_{eff} . Though the procedure of tracing out the $\mathcal{M}-M$ degrees of freedom necessarily generates interactions of all orders between the M particles [3, 4] in many cases it is sufficient to truncate those at the pair level, introducing thereby the pair-potential approximation. The great advantage of employing this point of view is that, in comparison with the original problem, the numbers of particles, \mathcal{M} , has been reduced by a factor N. In addition, whereas in the original problem the pair interactions between the monomers are quite complicated, due to the need of taking into account the connectivity and architecture of the molecule, in the effective description the pair potential is spherically symmetric, depending only on the magnitude of the separation vector between the two effective coordinates. A new picture of the polymers emerges thereby in which the latter can be seen as ultrasoft colloids having a dimension of the order of their radius of gyration R_q . This sets at the same time the characteristic length scale of the effective interaction between them. When the polymers are neutral, R_q is the only length scale appearing in this colloidal description, whereas if they carry charge, additional scales set, e.g., by the concentration of the solution, the counterions and/or the salt ions also come into play. We examine some characteristic cases below.

Polymer chains. Two possible choices for the effective coordinates have been investigated thus far. One possibility is to consider the effective interaction $v_{\text{com}}(r)$ between the centres of mass of the linear chains, when these are kept fixed at a distance r from one another. This was first done in the pioneering work of Flory and Krigbaum [5], who found a Gaussian interaction between the centers of mass. Although the functional form of the Flory-Krigbaum potential is correct, the dependence of the prefactor on the degree of polymerisation N is not: whereas the Flory-Krigbaum mean-field approach predicts a $N^{1/5}$ -dependence the prefactor turns out to be N-independent for sufficiently

large N, as can be easily seen from examining the polymer second virial coefficient. Standard scaling arguments show that the radius of gyration R_g is the only relevant length scale for the dilute and semi-dilute regimes of polymers in a good solvent [6]. This immediately implies that the second-virial coefficient should scale as $B_2 \sim R_g^3$, which, in turn, implies that effective interaction must have an amplitude that is independent of R_g [7], at least in the scaling limit.

A number of simulational [8, 9, 10] as well as theoretical approaches [11] involving two self-avoiding chains, reached the conclusion that the aforementioned interaction has a Gaussian form. The lack of divergence of this effective interaction at zero separation should not be surprising. Indeed, the centres of mass of two polymer chains can coincide without any of the monomers violating the excluded volume conditions. In addition, it can be seen that the effective "particles" one chooses for the coarse-grained description of the system do not need to be real particles of the physical system.

Recently, Louis et al. [12, 13, 14] have independently carried out state-of-the art simulations involving not just two but N_c chains and varying the number of chains to cover a very broad range of concentrations, ranging from dilute solutions up to nine times the overlap concentration. They confirmed that the effective potential has a Gaussian-like form which at zero density can be well approximated by

$$v_{\text{com}}(r) = \varepsilon \exp[-(r/\sigma)^2],$$
 (2)

where $\varepsilon = 1.87 \, k_B T$ and $\sigma = 1.08 \, R_g$. For higher densities a superposition of three Gaussians provides a very accurate fit [15], but the basic shape does not deviate much from the low-density Gaussian form. The rather weak density dependence can be shown to arise from the density independent many-body forces [16]. Moreover, the same authors have shown that employing this effective interaction leads to a very accurate description of the thermodynamics (equation of state) of polymer solutions for a wide range of concentrations, thus confirming the validity of the idea that polymer chains can be viewed as soft colloids [14].

An alternative is to consider the end-monomers or the central monomers of the chains as effective coordinates [7]. General scaling arguments establish that in this case the effective interaction diverges logarithmically with the monomer-monomer separation r [17]. When the central monomers are chosen, linear chains are equivalent to star polymers with f=2 arms. Motivated by this analogy, Jusufi et al. [18] derived the effective interaction $v_{\rm cm}(r)$ by combining monomer-resolved, off-lattice simulations with theoretical arguments. The sought-for interaction features in this case a logarithmic divergence for small separations, in full agreement with the scaling arguments, and crosses over to a Gaussian decay for larger ones:

$$v_{\rm cm}(r) = \frac{5}{18} k_B T f^{3/2} \begin{cases} -\ln\left(\frac{r}{\sigma_{\rm s}}\right) + \frac{1}{2\tau^2 \sigma_{\rm s}^2} & \text{for } r \le \sigma_{\rm s}; \\ \frac{1}{2\tau^2 \sigma_{\rm s}^2} \exp\left[-\tau^2 (r^2 - \sigma_{\rm s}^2)\right] & \text{for } r > \sigma_{\rm s}, \end{cases}$$
(3)

where $\sigma_s \cong 0.66R_g$ and $\tau(f)$ is a free parameter of the order of $1/R_g$ and is obtained by fitting to computer simulation results. For f=2 the value $\tau\sigma_s=1.03$ has been obtained [18], which, together with the potential in Eq. (3) above yields for the second virial coefficient of polymer solutions the value $B_2/R_g^3=5.59$, in agreement with the estimate $5.5 < B_2/R_g^3 < 5.9$ from renormalisation group and simulations [14].

Dendrimers. By employing a simple, mean-field theory based on the measured monomer density profiles of fourth-generation dendrimers, a Gaussian function of the form (2) has been shown to accurately describe the effective interaction between the centres of mass of these dendrimers [19, 20]. The prefactor ε has in this case a higher value then for linear polymers, $\varepsilon \cong 10 \, k_B T$. Small-angle neutron scattering (SANS) profiles from concentrated dendrimer solutions are reproduced very well theoretically, at least below the overlap concentration c_* .

Star polymers. By chemically anchoring f linear chains on a common core, star polymers with functionality f are constructed. In the theoretical analysis of the conformations and the effective interactions of stars, the finite size of the core particle is ignored, an excellent approximation when the chains are long. The natural choice for the effective coordinates is now the position of the central particle, i.e., of the star centre. For small functionalities, $f \lesssim 10$, Jusufi et al. [18] have shown that a logarithmic-Gauss potential of Eq. (3) accurately describes the effective interaction. The decay parameter τ of the Gaussian is f-dependent, for details see Ref. [18]. For larger functionalities, $f \gtrsim 10$, the Daoud-Cotton [21] blob picture of the stars is valid and the star-star interaction potential $v_{\rm ss}(r)$ reads as [22, 23]:

$$v_{\rm ss}(r) = \frac{5}{18} k_B T f^{3/2} \begin{cases} -\ln\left(\frac{r}{\sigma_{\rm s}}\right) + \frac{1}{1 + \sqrt{f}/2} & \text{for } r \le \sigma_{\rm s}; \\ \frac{\sigma_{\rm s}/r}{1 + \sqrt{f}/2} \exp\left[-\frac{\sqrt{f}}{2\sigma_{\rm s}}(r - \sigma_{\rm s})\right] & \text{for } r > \sigma_{\rm s}, \end{cases}$$
(4)

with the "corona diameter" $\sigma_s \cong 0.66 R_g$. Both star-star potentials, the one valid for $f \lesssim 10$, Eq. (3) and the one valid for $f \gtrsim 10$, Eq. (4), show an ultrasoft logarithmic divergence as $r \to 0$. The strength of the divergence is controlled by the functionality f, so that at the formal limit $f \to \infty$ the interaction (4) tends to the HS-potential.

Polyelectrolyte stars. If the polymer chains of a star polymer contain ionisable groups, the latter dissociate upon solution in a polar (aqueous) solvent, leaving behind charged monomers and resulting in a solution consisting of charged star polymers and counterions. The resulting macromolecules are called polyelectrolyte (PE) stars. In PE stars the chains are stretched due to the Coulomb repulsion of the charged monomers. The degree of stretching and condensation of counterions on the rods depends on the amount of charge and on the Bjerrum length. For moderate to high charging fractions, the effective interaction between the centres of the PE-stars have been analysed recently by means of computer simulations and theory [24, 25]. This interaction, $v_{\rm pes}(r)$, is dominated by the entropic contribution of the counterions that remain trapped within the star corona. For a broad range of functionalities and charge fractions, it can be

accurately described by the fit:

$$\frac{v_{\text{pes}}(r)}{k_B T} = \frac{\tilde{C}f N_c}{1 - \zeta} \begin{cases} \left[1 - \left(\frac{r}{\sigma}\right)^{1-\zeta} \right] + \frac{2}{5} \left[\left(\frac{r}{\sigma}\right)^{2-\zeta} - 1 \right] + \frac{3(1-\zeta)}{5(1+\kappa\sigma)} & \text{for } r \leq \sigma; \\ \frac{3(1-\zeta)}{5(1+\kappa\sigma)} \left(\frac{\sigma}{r}\right) \exp[-\kappa(r-\sigma)] & \text{for } r \geq \sigma, \end{cases} \tag{5}$$

where N_c is the number of counterions, σ the corona diameter of the PE-star, and κ the inverse Debye screening length due to the free counterions. Finally, \tilde{C} and ζ are fit parameters, where $0 < \zeta < 1$. The last condition ensures that the potential of Eq. (5) above tends to a finite value as $r \to 0$. Hence, once more we are dealing with an ultrasoft interaction that varies slowly as the particle centres approach one another.

Ultrasoft interactions therefore describe quite a number of different systems. Their common characteristic is that the constituent particles are polymers of various architectures that dominate the spatial extent of the aggregates. In other words, one expects similar ultrasoft interactions to show up also when one deals with core-shell particles, consisting of a solid core and a polymeric shell, whenever the thickness of the latter greatly exceeds the radius of the former. In addition, the ultrasoft interactions can be tuned by controlling the number of arms, the charge, the length of the chains, the generation number (in the case of dendrimers) etc. Hence, it is useful to explore the general characteristics of this family of potentials and the ramifications they have on the structural and thermodynamic properties of the fluid and crystal phases of such systems.

3. Mean-field fluids

Motivated by the fact that effective interactions between polymeric colloids can be bounded (i.e., finite at all separations r), we examine here in general the properties of systems characterised by pair potentials of the form

$$v(r) = \varepsilon \phi(r/\sigma),\tag{6}$$

with $\phi(x) < \infty$ for all x. In Eq. (6) above, ε is an energy scale and σ a length scale. Moreover, v(r) is non-attractive, i.e., $d\phi(x)/dx \leq 0$ everywhere. We introduce dimensionless measures of temperature and density as

$$t = \frac{k_B T}{\varepsilon} = (\beta \varepsilon)^{-1}; \tag{7}$$

$$\eta = \frac{\pi}{6}\rho\sigma^3 = \frac{\pi}{6}\bar{\rho},\tag{8}$$

where k_B is Boltzmann's constant and $\rho = N/V$ is the density of a system of N particles in the volume V. We will refer to η as the 'packing fraction' of the system.

The key idea for examining the high temperature and/or high density limit of such model systems in three and higher dimensions is the following. We consider in general a spatially modulated density profile $\rho(\mathbf{r})$ which does not vary too rapidly on the scale σ set by the interaction. At high densities, $\rho\sigma^3 \gg 1$, the average interparticle distance

 $a \equiv \rho^{-1/3}$ becomes vanishingly small, and it holds $a \ll \sigma$, i.e., the potential is extremely long-range. Every particle is simultaneously interacting with an enormous number of neighboring molecules and in the absence of short-range excluded volume interactions the excess free energy of the system [26] can be cast in the mean-field approximation (MFA) to be equal to the internal energy of the system [27]:

$$F_{\text{ex}}[\rho] \cong \frac{1}{2} \int \int d^3r d^3r' v(|\mathbf{r} - \mathbf{r}'|) \rho(\mathbf{r}) \rho(\mathbf{r}'), \tag{9}$$

with the approximation becoming more accurate with increasing density. Then, Eq. (9) immediately implies that in this limit the direct correlation function c(r) of the system, defined as [26]

$$c(|\mathbf{r} - \mathbf{r}'|; \rho) = -\lim_{\rho(\mathbf{r}) \to \rho} \frac{\delta^2 \beta F_{\text{ex}}[\rho(\mathbf{r})]}{\delta \rho(\mathbf{r}) \delta \rho(\mathbf{r}')},$$
(10)

becomes independent of the density and is simply proportional to the interaction, namely

$$c(r) = -\beta v(r). \tag{11}$$

Using the last equation, together with the Ornstein-Zernike relation [28], we readily obtain an analytic expression for the structure factor S(k) of the system as

$$S(k) = \frac{1}{1 + \bar{\rho}t^{-1}\tilde{\phi}(k\sigma)},\tag{12}$$

where $\tilde{\phi}(q) = \int d^3x \exp(-i\mathbf{q} \cdot \mathbf{x})\phi(x)$ is the Fourier transform of $\phi(x)$.

Bounded and positive-definite interactions have been studied in the late 1970s by Grewe and Klein [29, 30]. The authors considered a Kac potential of the form:

$$v(r) = \gamma^d \psi(\gamma r),\tag{13}$$

where d is the dimension of the space and $\gamma \geq 0$ is a parameter controlling the range and strength of the potential. Moreover, $\psi(x)$ is a nonnegative, bounded and integrable function. Grewe and Klein showed rigorously that at the limit $\gamma \to 0$, the direct correlation function of a system interacting by means of the potential (13) is given by Eq. (11) above. The connection with the case we are discussing here is straightforward: as there are no hard cores in the system or a lattice constant to impose a length scale, the only relevant length is set by the density and is equal to $\rho^{-1/3}$ in our model and by the parameter γ^{-1} in model (13). In this respect, the limit $\gamma \to 0$ in the Kac model of Grewe and Klein is equivalent to the limit $\rho \to \infty$ considered here.

Although the limit of Grewe and Klein corresponds to $t \to \infty$ and $\bar{\rho} \to \infty$, the relation (11) has been shown to be an excellent approximation at arbitrarily low temperatures for high enough densities [27] and for temperatures $t \gtrsim 1$ practically at all densities [31]. Hence, the mean-field approximation is valid in a vast range of the thermodynamic space of such systems, which has led to their characterisation as mean-field fluids (MFF) [32]. Associated with the structural relation (11) are scaling relations of thermodynamic quantities, arising from the compressibility sum rule [28]:

$$f''(\rho) = -\tilde{c}(k=0;\rho) = -4\pi \int_0^\infty r^2 c(r;\rho) \, dr, \tag{14}$$

where $f(\rho) = \beta F_{\text{ex}}(\rho)/V$, and the primes denote the second derivative. From Eqs. (11) and (14) it then follows

$$f(\rho) = \frac{\beta \tilde{v}(0)}{2} \rho^2,\tag{15}$$

with $\tilde{v}(0) = 4\pi \int_0^\infty r^2 v(r) \, dr$. This simple scaling is not at all equivalent to a second virial theory. In fact, simple virial expansions have a rather small radius of convergence for mean field fluids [13, 32]. It then follows that the excess pressure, chemical potential and compressibility satisfy the scaling relations $P_{\rm ex} \sim \rho^2$, $\mu_{\rm ex} \sim \rho$ and $\chi_{\rm ex} \sim \rho^{-2}$ [13, 27].‡ All these stem from the validity of the strong structural-MFA relation (11) which guarantees the validity of the weaker thermodynamical MFA relation (15). In what follows, we will argue that many ultrasoft systems can still satisfy the thermodynamic relation (15) approximately, without satisfying Eq. (11). To distinguish between the two classes, we now qualify the term "mean-field fluids" and call the ones for which both the structural and thermodynamic MFA work well strong mean-field fluids. For such systems, for which the potentials are typically also bounded, the density functional of Eq. (9) has been extended to mixtures [13] allowing a straightforward and transparent analysis of the phase separation in the bulk, interfacial [33] and wetting properties [34] of such mixtures.

Let us now then turn our attention to interaction potentials such as those given in Eqs. (3) and (4). These diverge at the origin slowly enough, so that the threedimensional integral

$$\int d^3 r \, v(r) = 4\pi \int_0^\infty r^2 v(r) \, dr = \tilde{v}(0), \tag{16}$$

is finite and equal (by definition) to the value of the Fourier transform of the potential $\tilde{v}(k)$ at k=0. It is now impossible to satisfy the strong mean-field condition of Eq. (11) everywhere. Indeed, the direct correlation function c(r) has to remain finite at r=0, whereas the pair potential diverges. Hence, as shown in Fig. 1(a), there will always exist a region in the neighborhood of the origin in which Eq. (11) is violated. At the same time, it can be seen in this figure that the extent of this region shrinks with increasing density, hence the fluid becomes more 'strong mean-field'-like as it gets denser. The smaller $\tilde{v}(0)$, the lower the density at which the MFA for S(k), Eq. (12), becomes a reasonable approximation.

The discrepancies between c(r) and $-\beta v(r)$ become much less important when we turn our attention to the thermodynamics. To obtain the excess Helmholtz free energy, one needs only the *integral* of $r^2c(r)$, see Eq. (14). As demonstrated in Fig. 1(b), upon multiplication with the geometrical factor r^2 , the deviations of c(r) from $-\beta v(r)$ become

‡ Note that for polymers in a good solvent $P_{\rm ex} \sim \rho^{3\nu/(3\nu-1)} \approx \rho^{2.3}$ in the semi-dilute regime. The density dependence of the pair-potentials is necessary to properly describe this correction to simple MFF behaviour [14]. But this in turn implies that the extra factor 0.3 in the scaling of the pressure arises from the many-body interactions, since these are what cause the density-dependence in the first place [16].

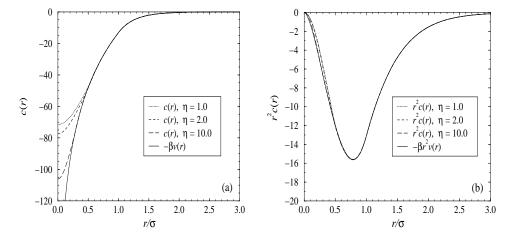


Figure 1. (a) Comparison between the direct correlation function of a f=32 star polymer fluid at various densities, obtained by solving the Rogers-Young closure, with the mean-field result, $-\beta v(r)$. (b) Same as in (a) but for the quantities $r^2c(r)$ and $-\beta r^2v(r)$.

suppressed, so that we can write, to a very good approximation:

$$\int_0^\infty dr \, r^2 c(r; \rho) \cong -\int_0^\infty dr \, r^2 \beta v(r). \tag{17}$$

Eq. (17) together with Eq. (14) yield an approximate scaling of the excess free energy of the weak mean-field fluids with density that is identical to that of the strong mean-field fluids, Eq. (15). The accuracy of the approximation for the star polymer fluid with f=32 arms [Eq. (4)] is shown in Fig. 2. The line labeled as exact free energy there was obtained by solving the Rogers-Young closure [35] for the fluid at a wide density range and subsequently utilizing the compressibility sum rule [Eq. (14)] to obtain the excess free energy. Comparisons with simulations [36] have indeed demonstrated that this procedure delivers an essentially exact numerical result.

Clearly, the mean-field approximation improves with increasing density, as the number of particles effectively interacting with one another grows. The crossover density ρ_{\times} above which the quadratic scaling of the free energy holds is f-dependent and grows with increasing f. Indeed, the functionality acts as a prefactor that controls the strength of the logarithmic divergence of the potential at the origin. Formally, the mean-field approximation also becomes better with growing spatial dimension d, as the geometrical prefactor r^{d-1} multiplying c(r) and $-\beta v(r)$ suppresses the small-r discrepancies of the two more efficiently. We call systems for which the mean-field idea holds only for the thermodynamics weak mean-field fluids. If one naïvely applies the strong mean-field relation, Eq. (11), to weak mean-field fluids, one obtains results for the structure factor $S(k) = [1 - \rho \tilde{c}(k)]^{-1}$ that can be seriously in error for finite k-values. Only at k = 0 and at sufficiently high densities is it a reasonable approximation to set $S(0) = [1 + \rho \beta \tilde{v}(0)]^{-1}$.

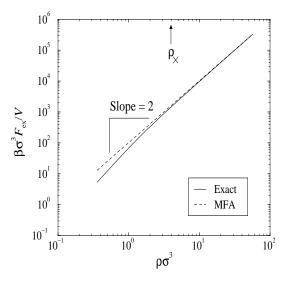


Figure 2. Comparison of the mean-field approximation (dashed line) with the exact result (solid line) concerning the excess free energy density of the f=32 star fluid. The slope of the straight line is 2, indicating the quadratic dependence of the excess free energy density on particle density. The arrow indicates the location of the crossover density ρ_{\times} , above which the scaling of Eq. (15) holds with a relative error of less than 10%.

4. Clustering and reentrant melting

In this section, we turn our attention to the phase behaviour of strong mean-field fluids. Two representatives of this class whose phase behaviour has been studied in detail are the Gaussian core model (GCM) of Eq. (2) and the 'penetrable sphere model' (PSM) characterised by the interaction potential $v_{\text{psm}}(r) = \varepsilon \Theta(\sigma - r)$, with the Heaviside step function $\Theta(x)$. Clearly, the PSM reduces to the hard sphere model for t = 0.

The GCM has been the subject of extensive investigations by Stillinger et al. in the late 1970s [37, 38, 39, 40, 41]. The t=0 phase diagram of the model was calculated, showing the existence of two stable crystal structures, fcc for low densities and bcc for high ones. In addition, a host of mathematical relations for the GCM has been established and on the basis of free energy estimates is has been postulated that the system displays reentrant melting behaviour at low temperatures. On the basis of simulation studies at selected thermodynamic points, a rough phase diagram of the GCM has been drawn [42]. A detailed study of the structural and phase behaviour of the GCM was carried out recently by Lang et al. [27]. There, it was indeed shown that for temperatures t > 0.01 the system remains fluid at all densities, whereas for $t \le 0.01$ reentrant melting is observed: increasing the density, the system first undergoes a fluid \rightarrow fcc transition, followed by a structural fcc \rightarrow bcc transition and at higher densities the bcc solid remelts, i.e., a bcc \rightarrow fluid transition takes place. The width of the solid-phase region grows with decreasing temperature. A structural signature of this unusual phase diagram in the fluid phase above t=0.01 is an anomaly in the behaviour of the

liquid structure factor S(k). The height of its main peak first grows with increasing density and after achieving a maximum, it decreases again, reflecting the stability of the fluid beyond the reentrant melting. The Hansen-Verlet freezing criterion [43, 44] was shown to be satisfied at *both* the freezing and the reentrant melting lines [27]. Moreover, it was found that at high densities not only the mean-field relation, Eq. (11) is satisfied to excellent accuracy but also that the hypernetted chain closure (HNC) becomes quasi-exact [13, 27]. The system becomes 'quasi-ideal' at those densities, meaning that the radial distribution function has the limiting behaviour $g(r) \to 1$. This, in conjunction with the mean-field property $c(r) = -\beta v(r)$ and the exact relation $g(r) = \exp[-\beta v(r) - c(r) + g(r) - 1 + B(r)]$, forces the bridge function to obey the limit $B(r) \to 0$, hence rendering the HNC exact.

The PSM was first studied in detail by by means of integral equation theories, computer simulations and cell-model calculations at small temperatures, $t \leq 0.3$ [45]. In contrast to the GCM, no reentrant melting was found. Instead, the freezing line of the system appeared to persist at all temperatures, and cascades of clustering transitions in the solid were found, in which solids with multiple site occupancies are stable with increasing temperature and density. These findings were independently confirmed in a density-functional study of the low-temperature phase behaviour of the PSM [46]. Sophisticated integral-equation approaches at arbitrarily high temperatures revealed a loss of the solution along the 'diagonal' $t = \eta$ of the phase diagram [47], again a feature pointing to an instability of the liquid by increasing density at arbitrarily high temperatures. Thus, the PSM and the GCM show completely different phase behaviours, although they are both bounded and non-attractive potentials. There is a cascade of clustering transitions for the former, enabling freezing at all temperatures, and a reentrant melting for the latter, associated with the inability to stabilise crystals above a certain critical temperature.§

The key in understanding these two very different types of behaviour lies in the strong mean-field character of these fluids and the associated expression for the fluid structure factor, Eq. (12). If the Fourier transform of the pair interaction $\tilde{\phi}(k)$ has oscillatory behaviour (i.e., if $\tilde{\phi}(k)$ becomes negative for some k-values), then at the wavenumber $k_*\sigma$ where $\tilde{\phi}(k\sigma)$ attains its most negative value, $-|\tilde{\phi}(k_*\sigma)|$, the liquid structure factor $S(k_*)$ will display a maximum. For any given temperature t, there exists then a density $\bar{\rho}_{\rm s}(t)$ such that $\bar{\rho}_{\rm s}|\tilde{\phi}(k_*\sigma)|=t$, causing a divergence of the fluid structure factor at k_* and marking a 'spinodal line' at this finite wavenumber. Thus, the fluid cannot be stable at all densities. As a matter of fact, freezing will take place before the spinodal line is reached. The PSM clearly belongs to this category, since the abrupt jump of the pair interaction $v_{\rm psm}(r)$ at $r=\sigma$ causes long-range oscillations of the potential in Fourier space. By employing the Hansen-Verlet criterion, $S(k_*) \cong 3$,

[§] The use of the terminology 'critical temperature' here refers simply to the fact that above the said temperature freezing is impossible and should not be confused with its standard meaning in the realm of critical phenomena. There are no diverging thermodynamic quantities here, no universality and all free energies remain analytical functions in the neighborhood of the critical temperature.

it has been found [31] that in the PSM freezing takes place at the 'diagonal' $t = \eta$ on which the integral equation approach of Fernaud et~al. [47] breaks down. If, on the other hand, the Fourier transform of the potential, $\tilde{\phi}(k)$ is a positive-definite, monotonically decreasing function of k, Eq. (12) assures that at sufficiently high temperatures, where the mean-field approximation is valid at all densities [31], S(k) is a monotonic function of k approaching rapidly the value S(k) = 1 with increasing k and being deprived of any peaks. The lack of peaks in the structure factor implies the lack of any tendency within the liquid towards spontaneous formation of spatially modulated patterns. Thus, the fluid remains stable for all densities at sufficiently high temperatures. This, combined with the observation that at low temperatures and densities bounded potentials all become hard-sphere like and hence they must cause a freezing transition there, leads to a reentrant-melting scenario for such systems. Clearly, the GCM belongs to this category. Representative results for a particular family of strong mean-field fluids and schematic phase diagrams can be found in Ref. [31].

5. Exotic crystal phases

We now focus on weak-mean field fluids, for which no simple criterion for their freezing behaviour can be established, since Eqs. (11) and (12) are not satisfied any more. The star-polymer fluid characterised by the pair potential of Eq. (4) is a case in point. The physical system of star polymers provides an excellent testbed for the investigation of the thermodynamic stability of more complicated crystals than usual fcc- and bcc-lattice arrangements.

The fcc-lattice is the one favoured by hard interactions, since it has the property of maximising the available volume and hence the entropy of the particles for a given particle density [48]. On the other hand, the presence of 'soft tails' in the potential has the effect of favouring the more open bcc-lattice, as was convincingly demonstrated for the case of the screened Coulomb potential (Yukawa interaction) arising in charge-stabilised colloidal suspensions [49, 50, 51, 52]. These two common lattices were considered for a long time to be the only 'candidates' in a search for stable crystals for given interatomic potentials. However, in modern colloidal science, new possibilities open up. It is technically possible to manufacture micelle-like particles featuring a hard core and a soft, fluffy corona of grafted or adsorbed polymer chains, with the thickness L of the latter being much larger than the radius R_c of the former. Star polymers correspond to the case $R_c \ll L$; the theoretical arguments leading to the effective potential of Eq. (4) are in fact based on the assumption $R_c \to 0$. Under these physical circumstances, the effective interaction between the micelles is dominated by the ultrasoft repulsion between the overlapping, flexible coronas and not by the excluded

 \parallel We consider here the case f>10, for which indeed the interaction of Eq. (4) holds, and not the low-functionality case for which the interaction of Eq. (3) is valid. The reason is that at low functionalities the stars do not freeze at any density and hence they are not an appropriate system for considering thermodynamically stable crystals.

volume interactions of the hard cores. Thereby, the requirement of maximising of the volume available to each particle does not play the decisive role any more.

These properties manifest themselves in the phase diagram of star-polymer solutions. Due to the irrelevance of the temperature for this entropic interactions, the phase diagram was drawn in the (f, η) -plane by Watzlawek et al. [53, 54], where $\eta = \pi \rho \sigma^3/6$ and $\rho = N/V$ is the number density of N stars in the volume V. The phase diagram is shown in Fig. 3. The fluid phase remains stable at all concentrations for $f < f_c = 34$, a result that confirms and makes precise early scaling-argument predictions of Witten et al. [55]. For $f > f_c$ and at packing fractions $0.15 \lesssim \eta \lesssim 0.70$, the usual fccand bcc-crystals are seen to be stable, the former for larger and the latter for smaller functionalities. This is consistent with the fact that the effective potential of Eq. (4) has a Yukawa decay length scaling as $1/\sqrt{f}$, hence large f is analogous to the strongly screened charge-stabilised colloidal suspensions. However, for $\eta \gtrsim 0.70$, unusual crystal structures appear. First, in the domain $0.70 \lesssim \eta \lesssim 1.10$, a body-center-orthogonal (bco) crystal is thermodynamically stable. The bco-lattice is characterised by a bodycentered, orthogonal conventional unit cell with three unequal sides and reduces to the bcc-lattice for ratios 1:1:1 between the sides and to the fcc for ratios 1: $1/\sqrt{2}$: $1/\sqrt{2}$ [56]. The bco-lattices appearing in this region of the phase diagram feature strongly anisotropic unit cells with typical size ratios 1:0.6:0.3. Thus, these are crystals with coordination number 2. For packing fractions $1.10 \lesssim \eta \lesssim 1.50$, the diamond lattice with coordination number 4 turns out to be stable. Thus, we see that very open structures with their characteristically low coordination numbers are stabilised by the ultrasoft star-star potential. This feature has been attributed to the very slow divergence of the interaction as $r \to 0$, combined with its crossover to a Yukawa-form for $r > \sigma$ [2, 53, 54]. Indeed, in such circumstances it may be energetically preferable for the system to have a small number of nearest neighbours at a small distance from any given lattice point than a large number of neighbours at a greater distance, as is the case for the optimally-packed fcc-lattice.

In the fluid there exist clear structural signatures both for the topology of the phase diagram of Fig. 3 and for the variety of the crystal phases featured there. The reentrant transition from a fluid to a bcc-lattice and then again to a fluid, occurring for $34 \lesssim f \lesssim 48$, is manifested in fluid structure factors S(q) that show a main peak that first grows with increasing density and then drops again [36], as in the case of the Gaussian core model mentioned above. Moreover, once more the Hansen-Verlet freezing criterion [43, 44] was found to be satisfied on both sides of the freezing and reentrant melting line. The radial distribution function g(r) of the fluid at various densities, on the other hand, carries the signature of a local coordination that resembles that of the thermodynamically neighbouring solids. To demonstrate this, we show in Fig. 4 the function g(r) for star polymer fluids at f = 32, which are thermodynamically stable, at packing fractions $\eta = 0.80$ and $\eta = 1.20$. Comparison with Fig. 3 shows that the former corresponds to a state at the vicinity of the bco-phase and the latter to one at the vicinity of the diamond phase. Consider now the average coordination number z in

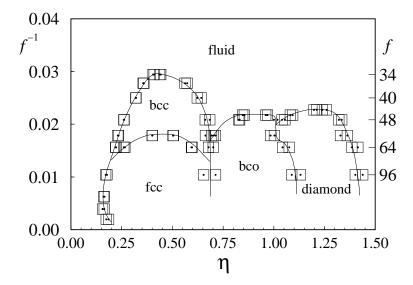


Figure 3. The phase diagram of star polymers. The symbols denote simulation results for the pairs of coexisting densities and the lines are guides to the eye. Notice that the density gaps at the phase boundaries are very narrow. (Redrawn from Ref. [53].)

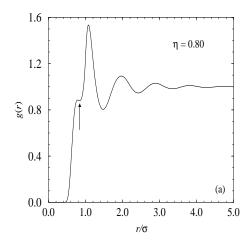
the fluid phase, defined as

$$z = 4\pi\rho \int_0^{r_{\min}} r^2 g(r) \,\mathrm{d}r,\tag{18}$$

where r_{\min} is the position for which g(r) has its first minimum and is indicated by the arrows in Fig. 4. For the two packing fractions shown we obtain z=1.95 at $\eta=0.80$ and z=4.03 at $\eta=1.20$. The first is very close to the coordination number $z_{\text{bco}}=2$ of the neighboring bco-lattice and the latter to $z_{\text{diam}}=4$ of the diamond lattice. The fluid distribution functions contain local correlations that point to the ordering of the incipient crystal phases.

The g(r)'s of the fluid above the overlap density, $\eta \gtrsim 1.0$, show in addition anomalous behaviour featuring two distinct length scales, as is clear from Fig. 4(b). As analysed in detail in Ref. [36], two characteristics of the interaction are responsible for this behaviour: on the one hand, the existence of the crossover of the interaction of Eq. (4) at $r = \sigma$ from a logarithmic to an exponentially decaying form. And on the other, the ultrasoftness of the logarithmic potential, allowing the existence of fluids at arbitrarily large densities (for $f < f_c$), a feature unknown for the usual interactions appearing in liquid-state physics and which are all 'perturbations' of the Hard-Sphere potential (e.g., Lennard-Jones, inverse-powers etc.) Thus, ultrasoft potentials carry unique structural signatures which should in principle be visible in scattering experiments from soft, polymeric fluids.

A great deal of insight into the general physical mechanisms driving the stability of open structures in soft systems was gained through the recent work of Ziherl and Kamien [57, 58]. They considered in full generality systems with particles composed of a hard core and long, deformable coronas and argued as follows. At any given density



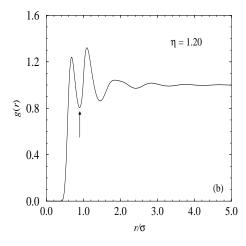


Figure 4. The radial distribution function of a star-polymer fluid of functionality f = 32 at two different packing fractions, $\eta = 0.80$ [(a)] and $\eta = 1.20$ [(b)]. The arrows indicate the positions r_{\min} that define the borderline of the first coordination shell in the fluid phase.

above the overlap concentration, the coronas are forced to overlap and compress, which gives rise to an entropic free energy cost. The volume available to the coronas is fixed and equal to the difference of the total volume minus that occupied by the hard cores. Denoting by d the thickness of the coronal layer and A the total area of an imaginary membrane separating the compressed coronas, it then turns out that the product Ad is constant. As the free energy cost for the compression of the chains increases with decreasing thickness d, it turns out that favourable phases are those for which the interfacial area A is minimal. Thereby, the problem reduces to that of determining the ordered arrangement of point particles that generates Wigner-Seitz (WS) cells having the smallest possible area for a given density. It is then conceivable that the fcc-lattice will be unfavoured, since its WS cell has a larger area than that of the bcc, for instance. In this way, Ziherl and Kamien established a beautiful connection of this problem with Lord Kelvin's celebrated question of determining the area-minimising partition of space for an arrangement of soap bubbles of equal volume [59].

Following these arguments, it then turns out that there exists yet another candidate phase that has an area even smaller than the bcc-lattice [60], namely the A15-lattice [61]. Self-assembled micelles of dendritic molecules with a particular architecture have been experimentally seen to crystallise into this phase [62]. The conventional unit cell of the A15-lattice is shown in Fig. 5. It can be thought of as the cell of a bcc-lattice (dark points) decorated with 'dimers' (light points) running along the middle of the faces. The dimers are oriented parallel on opposite phases, forming thus columns through space. The orientation of the dimers lying on intersecting faces is perpendicular to one another, so that one third of all dimers lies along each of the three Cartesian directions in space. The dimer length is a/2, where a is the edge length of the cube, and it is placed symmetrically along the face, i.e., the distance of any monomer to its nearest edge is

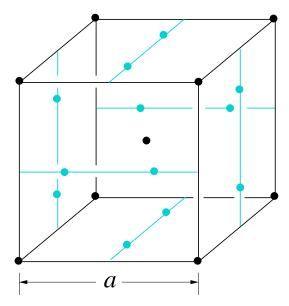


Figure 5. The conventional unit cell of the A15-lattice.

a/4. The A15-lattice is not a Bravais lattice; it can be constructed as a simple cubic (sc) arrangement with an eight-member basis, thus it contains 8 sites per conventional cell. Its WS-cell is a Goldberg decatetrahedron¶ consisting of two hexagonal and 12 pentagonal faces [58].

Semi-quantitative calculations on the stability of the A15-lattice were carried out by Ziherl and Kamien [58], using a model 'square-shoulder' potential within a simplified cell model. Narrow regions in thermodynamic phase space were found, in which the A15-lattice was stable but this finding is uncertain in view of the approximations involved and the limited extent of this region. To investigate this question in more detail, we have employed extensive lattice-sum calculations for the star-polymer system, using the pair potential of Eq. (4) and extending both the set of candidate lattices and the region of densities we looked at. We compared between the sc, diamond, bco (which includes the fcc- and bcc-lattices as special cases) and A15-lattices in the regions $0 \le \eta \le 2.50$ and $32 \le f \le 256$, at selected arm numbers f to be shown below. The lattice sums were performed by fixing the particles at the prescribed lattice positions and keeping them frozen there, i.e., no thermal fluctuations (harmonic corrections) were taken into account. This approach reproduces very well the solid part of the phase diagram of Fig. 3: the free energy of the star-polymer crystals turns out to be dominated by the lattice-sum term, the corrections to it from the particle oscillations as well as the entropic

¶ We prefer the term decatetrahedron for a polyhedron with 14 faces instead of the term tetrakaidecahedron, often employed in the literature. The latter, inspired from ancient Greek, literally means 'four-and-ten-faced polyhedron', whereas the former, consistent with modern Greek, has the much more logical translation 'fourteen-faced polyhedron'. One of us (CNL) believes that modern Greek language deserves a fair chance against its classical predecessor, which has influenced scientific terminology for quite some time.

contribution from the same playing only a minor role. In this way, we are of course unable to compare the solid free energies with those of the fluid, therefore no prediction about melting can be made. However, for large enough f, the interaction is steep enough, so that the system will be definitely be in a crystalline phase for which the lattice sums provide an accurate prediction of the most stable structure among the candidates.

For the bco-phases we minimised the lattice sums with respect to the two size ratios, $r_1 = b/a$ and $r_2 = c/a$ between the edge lengths, a, b and c at any given density. Without loss of generality, we assume in what follows that a is the longest of the three edges, thus $0 < r_1, r_2 \le 1$. The minimised bco-energy was then compared with the energies of all other lattices; the one with the smallest lattice energy per particle wins.

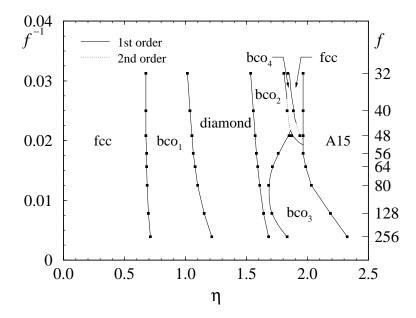


Figure 6. The zero-temperature phase diagram of star polymer solutions, obtained after the minimisation of lattice sums for particles interacting by means of the potential of Eq. (4). The phase denoted bco_1 in this figure is the same as the one denoted bco in Fig. 3 but now it has to be distinguished from the additional bco-phases showing up at higher densities and named bco_2 , bco_3 and bco_4 .

The 'zero-temperature' phase diagram⁺ obtained this way is shown in Fig. 6. First, we note that the phases being stable up to $\eta \cong 1.50$ are precisely those also seen in the finite-temperature phase diagram of Fig. 3 and also that the phase boundaries based on the lattice sums agree very well with the ones at finite temperatures. The A15-phase does not alter the hitherto explored part of the phase diagram. However, for $\eta \gtrsim 1.50$, a host of new phases and of transitions between those show up. The A15-phase is stable at the high-density part of the phase diagram, confirming thus explicitly the prediction

 $^{^+}$ 'Zero-temperature' is just a convenient way to refer to the assumption of frozen particles at the lattice sites and does not refer to the *real* temperature T of the system. The latter is an irrelevant thermodynamic variable because the entropic interaction of Eq. (4) is proportional to k_BT and the thermal energy is the *only* energy scale of the problem.

of Refs. [57] and [58] that this phase is a suitable candidate at the high concentrations of ultrasoft particles. Nested between the stability domain of the A15-lattice and the diamond lattice, four new bco-phases and (iso)structural transitions between those show up, having the following characteristics.

The phase denoted bco₂ has size ratios $r_1 = 1$ and $r_2 \cong 0.55$, the former being constant at all densities and functionalities and the latter showing very weak variation, see also Fig. 7. Hence, the unit cell of the bco₂-phase is anisotropic only in one Cartesian direction and has a wide basis and height that is smaller than the base edge length. Accordingly, the coordination number of this phase is 2. The bco₃-phase, dominating at high functionalities, has size ratios $r_1 = r_2 \cong 0.3$ which also show very little variation with η and f, see Fig. 7. Similarly to the bco₂-phase, therefore, the cell of the bco₃-phase also has anisotropy in only one Cartesian direction. Contrary to it, however, the height of the cell is now larger than the edge length of the base and therefore the number of nearest neighbours is 4. The phase transition bco₂ \rightarrow bco₃ is first order: as can be seen in Figs. 7(c) and (d), the size ratios jump abruptly from the values (1, 0.55) of bco₂ to the values (0.3, 0.3) of bco₃. These are the only stable bco-phases in this part of the phase diagram as long as $f \gtrsim 56$.

For functionalities $32 \le f \le 56$, two more bco-phases show up. First, there is a narrow region occupied by the bco₄-phase, which has all three edge lengths of its unit cell different and is thus similar to the bco₁-phase discovered before. As seen in Figs. 7(a), (b) and (c), these ratios evolve from the values $r_1 = 1$ and $r_2 \cong 0.55$ of the bco₂-phase towards the values $r_1 = 1/\sqrt{2}$ and $r_2 = 1/\sqrt{2}$ of the fcc-phase.

The order of the transitions between those phases has been investigated numerically. Within the limits of accuracy of our numerical code, we have found that for f=32 and f=40 the transition $bco_4 \to fcc$ is first order, i.e., the size ratios of the bco_4 -phase jump with density to the ratios $r_1=r_2=1/\sqrt{2}$ of the fcc-phase abruptly. This is seen in Figs. 7(a) and Fig. 7(b). For f=48, the transition is second-order with the bco_4 -size ratios evolving to the fcc-ones smoothly, see Fig. 7(c). The nature of the transition $bco_2 \to bco_4$ is also mixed. For f=32, [Fig. 7(a)], a finite jump of the values of the ratios was found, although the step size in changing the packing fraction was made as small as 5×10^{-5} . Thus, we characterise this transition at f=32 as first-order. For f=40, [Fig. 7(b)] this transition appears to be second-order. Hence, we conclude that there must be a line of second-order transitions terminating at a tricritical point between f=40 and f=32, (for the $bco_2 \to bco_4$ transition) and similarly a tricritical point between f=48 and f=40 (for the $bco_4 \to fcc$ -transition) to be succeeded by lines of first-order transitions.

All four bco-phases and the three transitions among them, $bco_2 \rightarrow bco_3 \rightarrow bco_4 \rightarrow fcc$, appear only in a very narrow f-range around f = 48, see Fig. 7(c). The line of second-order transitions $bco_2 \rightarrow bco_4$ meets the lines of first-order transitions $bco_2 \rightarrow bco_3$ and $bco_3 \rightarrow bco_4$ at a critical endpoint located at f slightly less than 48. Similarly, the line of second-order transitions $bco_4 \rightarrow fcc$ also terminates at a critical endpoint, meeting the first-order lines $bco_3 \rightarrow A15$ and $fcc \rightarrow A15$. It is an intriguing phenomenon

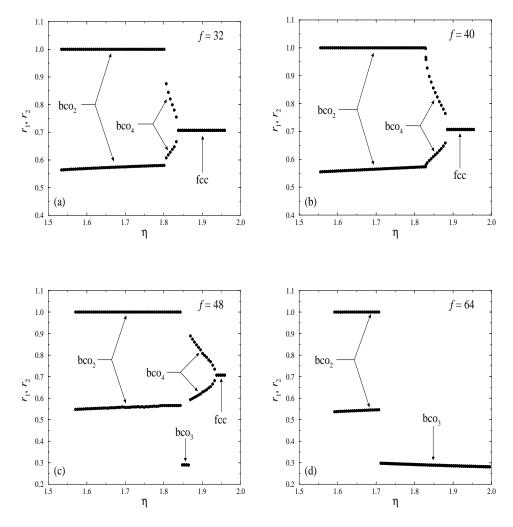


Figure 7. The optimal size ratios of the various bco-phases occurring in the phase diagram of Fig. 6 between the diamond and the A15-phase, within their domains of stability. Also shown is the characterisation of those phases. The four different functionalities are indicated on the plots.

that such a richness in the stable crystal structures and in the nature of the transitions among them occurs as the result of a simple, spherically symmetric interaction and this points to the many surprises of ultrasoft potentials and their tendency to produce open, exotic structures. At the same time, it must be pointed out that we do not expect the solid phases occurring for f < 48 to survive the competition with a fluid. Indeed, as can be seen from Fig. 3, the critical functionality f_c below which no solids are stable increases with increasing density. The bcc-phase is extinguished by the fluid for f < 34, whereas the bco- and diamond phases for f < 44. It is therefore anticipated that the bco₂-, bco₄- and fcc-phases seen in Fig. 6 for f < 48 will be wiped out by the fluid there. However, by arbitrarily increasing f one can always reach a domain where the fluid will be beaten by the crystal and hence the bco₂ \rightarrow bco₃ \rightarrow A15-transitions will be there also after a finite-temperature calculation. In particular, the A15-phase, on

whose stability it has been speculated for some time, has now been proved to be indeed the most stable phase at sufficiently high densities among the candidates considered.

The logarithmic-Yukawa potential employed in our study has been shown to describe well the effective interactions between star polymers in a good solvent for a wide range of concentrations. However, at the region of stability of the A15-crystal, the pair potential description is not expected to be particularly accurate. Many-body contributions are expected to become important there [63]. Moreover, the Yukawa tail of the potential, describing the interactions of the outermost Daoud-Cotton blobs, should be absent since the compressed coronas there are deprived of the outermost blob structure of the isolated stars. Thus, in this respect, the logarithmic-Yukawa potential has to be looked upon rather as a toy model. Nevertheless, the physical characteristic driving the transitions discovered above is the ultraslow divergence of the logarithm which, in the neighborhood of the average particle distance can be locally expanded as a ramp-like potential and the finer details of the interaction should become irrelevant.

6. Summary and conclusions

We have shown that "ultrasoft interactions" arise naturally from coarse-graining procedures for a broad range of soft matter systems. Besides greatly simplifying the statistical mechanics of these complex systems – once the interactions are derived, all the well known tools of liquid state theory can be applied to calculate correlations and phase behaviour – they also lead to new phenomenology. Signatures of these ultra soft interactions include anomalous fluid correlations, reentrant melting as well as the stabilisation of exotic, open crystal structures. In contrast to their atomic counterparts, soft matter systems can therefore stabilise such crystals without the presence of angle-dependent, anisotropic potentials: radially symmetric, ultrasoft interactions are quite sufficient. Thus, a new mean field fluid paradigm can be established, which goes beyond the usual prototype for classical fluids, the hard-sphere model. The latter, being always dominated by packing effects, tends to favour close packed structures. Exotic crystals with unusual ordering have been observed in hard-sphere-like suspensions [64, 65] but that case refers to binary mixtures whose phase behaviour is indeed much richer than that of their one-component counterparts.

Acknowledgments

It is with great pleasure that we dedicate this paper to Professor Peter Pusey on the occasion of his 60th birthday. We thank Martin Watzlawek and Primoz Ziherl for helpful discussions. AAL thanks the Isaac Newton Trust, Cambridge, for financial support.

References

[1] Pusey P N 1991 in Les Houches, Session LI, Liquids, Freezing and Glass Transition, edited by J-P Hansen, D Levesque and J Zinn-Justin (North-Holland: Amsterdam)

- [2] Likos C N 2001 Phys. Rep. **348** 267
- [3] Dijkstra M, van Roij R and Evans R 1999 Phys. Rev. E 59 5744
- [4] Dijkstra M, Brader J M and Evans R 1999 J. Phys.: Condens. Matter 11 10079
- [5] Flory P J and Krigbaum W R 1950 J. Chem. Phys. 18 1086
- [6] de Gennes P G 1979 Scaling Concepts in Polymer Physics (Cornell University Press: Ithaca)
- [7] Louis A A, Bolhuis P G, Finken R, Krakoviack V, Meijer E J and Hansen J-P 2002 Physica A 306 251
- [8] Grosberg A Y, Khalatur P G and Khokhlov A R 1982 Makromol. Chem. Rapid Commun. 3 709
- [9] Schäfer L and Baumgärtner A 1986 J. Phys. (Paris) 47 1431
- [10] Dautenhahn J and Hall C K 1994 Macromolecules 27 5933
- [11] Krüger B, Schäfer L and Baumgärtner A 1989 J. Phys. (Paris) 50 3191
- [12] Louis A A, Bolhuis P G, Hansen J-P and Meijer E J 2000 Phys. Rev. Lett. 85 2522
- [13] Louis A A, Bolhuis P G and Hansen J-P 2000 Phys. Rev. E 62 7961
- [14] Bolhuis P G, Louis A A, Hansen J-P and Meijer E J 2001 J. Chem. Phys. 114 4296
- [15] Bolhuis P G and Louis A A 2002 Macromolecules 35 1860
- [16] Bolhuis P G, Louis A A and Hansen J-P 2001 Phys. Rev. E **64** 021801
- [17] Witten T A and Pincus P A 1986 Macromolecules 19 2509
- [18] Jusufi A, Dzubiella J, Likos C N, von Ferber C and Löwen H 2001 J. Phys.: Condens. Matter 13 6177
- [19] Likos C N, Schmidt M, Löwen H, Ballauff M, Pötschke D and Lindner P 2001 Macromolecules 34 2914
- [20] Likos C N, Rosenfeldt S, Dingenouts N, Ballauff M, Lindner P, Werner N and Vögtle F 2002 J. Chem. Phys. in press
- [21] Daoud M and Cotton J P 1982 J. Phys. (Paris) 43 531
- [22] Likos C N, Löwen H, Watzlawek M, Abbas B, Jucknischke O, Allgaier J and Richter D 1998 Phys. Rev. Lett. 80 4450
- [23] Jusufi A, Watzlawek M and Löwen H 1999 Macromolecules 32 4470
- [24] Jusufi A, Likos C N and Löwen H 2002 Phys. Rev. Lett. 88 018301
- [25] Jusufi A, Likos C N and Löwen H 2002 J. Chem. Phys. in press
- [26] Evans R 1979 Adv. Phys. 28 143
- [27] Lang A, Likos C N, Watzlawek M and Löwen H 2000 J. Phys.: Condens. Matter 12 5087
- [28] Hansen J-P and McDonald I R 1986 Theory of Simple Liquids 2nd ed (Academic: London)
- [29] Grewe N and Klein W 1977 J. Math. Phys. 64 1729
- [30] Grewe N and Klein W 1977 J. Math. Phys. 64 1735
- [31] Likos C N, Lang A, Watzlawek M and Löwen H 2001 Phys. Rev. E 63 031206
- [32] Louis A A 2001 Phil. Trans. R. Soc. Lond. A 359 939
- [33] Archer A J and Evans R 2001 Phys. Rev. E **64** 041501
- [34] Archer A J and Evans R 2002 J. Phys.: Condens. Matter 14 1131
- [35] Rogers F A and Young D A 1984 Phys. Rev. A 30 999
- [36] Watzlawek M, Löwen H and Likos C N 1998 J. Phys.: Condens. Matter 10 8189
- [37] Stillinger F H 1976 J. Chem. Phys. **65** 3968
- [38] Stillinger F H and Weber T A 1978 J. Chem. Phys. 68 3837
- [39] Stillinger F H 1979 J. Chem. Phys. **70** 4067
- [40] Stillinger F H 1979 Phys. Rev. B 20 299
- [41] Stillinger F H and Weber T A 1978 Phys. Rev. B 22 3790
- [42] Stillinger F H and Stillinger D K 1997 Physica A 244 358
- [43] Hansen J-P and Verlet L 1969 Phys. Rev. 184 151
- [44] Hansen J-P and Schiff D 1973 Mol. Phys. 25 1281
- [45] Likos C N, Watzlawek M and Löwen H 1998 Phys. Rev. E 58 3135
- [46] Schmidt M 1999 J. Phys.: Condens. Matter 11 10163
- [47] Fernaud M J, Lomba E and Lee L L 2000 J. Chem. Phys. 112 810

- [48] Hales T C 2000 Notices Am. Math. Soc. 47 440
- [49] Hone D, Alexander S, Chaikin P M and Pincus P 1983 J. Chem. Phys. 79 1474
- [50] Kremer K, Robbins M O and Grest G S 1986 Phys. Rev. Lett. 57 2694
- [51] Robbins M O, Kremer K and Grest G S 1988 J. Chem. Phys. 88 3286
- [52] Sirota E B, Ou-Yang H D, Sinha S K and Chaikin P M 1989 Phys. Rev. Lett. 62 1524
- [53] Watzlawek M, Likos C N and Löwen H 1999 Phys. Rev. Lett. 82 5289
- [54] Watzlawek M 2000 Phase Behavior of Star Polymers (Shaker: Aachen)
- [55] Witten T A, Pincus P A and Cates M E 1986 Europhys. Lett. 2 137
- [56] Ashcroft N W and Mermin N D 1976 Solid State Physics (Holt-Saunders: Philadelphia)
- [57] Ziherl P and Kamien R D 2000 Phys. Rev. Lett. 85 3528
- [58] Ziherl P and Kamien R D 2001 J. Phys. Chem. B 105 10147
- [59] Thomson W 1887 Philos. Mag. 24 503
- [60] Weaire D and Phelan R 1994 Philos. Mag. Lett. 69 107
- [61] Rivier N 1994 Philos. Mag. Lett. 69 297
- [62] Balagurusamy V S K, Ungar G, Percec V and Johansson G 1997 J. Am. Chem. Soc. 119 1539
- [63] von Ferber C, Jusufi A, Likos C N, Löwen H and Watzlawek M 2000 Eur. Phys. J. E 2 311
- [64] Bartlett P, Otewill R H and Pusey P N 1992 Phys. Rev. Lett. 68 3801
- [65] Bartlett P and Pusey P N 1993 *Physica* A **194** 415